
LITHIUM ION IRON PHOSPHATE BATTERY SYSTEMS

MODEL NUMBER: GT51V150A-F24-DIN-MODULE-UL



EXTERNAL BMS REQUIRED

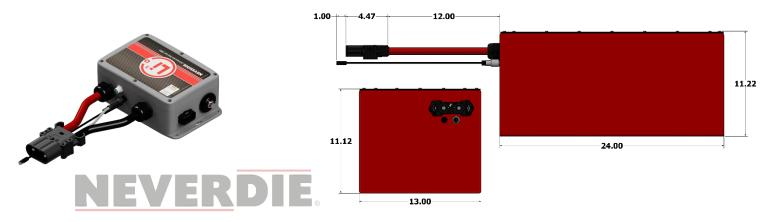
BMS SOLD SEPARATELY. SEE BMS DATA SHEET PROVIDED BY LITHIONICS BATTERY®.

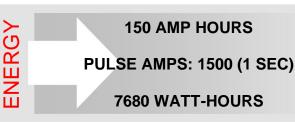
Item		Description
Model		GT51V150A-F24-DIN-MODULE-UL
Nominal Voltage		51.2
Nominal Capacity		150
Nominal Watt Hours		7680
Internal Resistance		<300 milliohms
Charge		1
Charging temperature range		32F/0C to 113F/45C OR -4F/-20C with Heater Kit
Charge voltage		58.4
Recommended float charge voltage(for standby use)		53.6
Recommended max charge current*		75
Allowed max charge current*		150
Discharge		
Discharging temperature range		-4F/-20C to 131F/55C
Operating Voltage Range		46.4 to 53.6
Recommended max discharge current*		150
Max discharge current*		225
Pulse discharge current		1500
Discharge cut-off voltage		NeverDie® Power Reserve @ 48.00 Low-Voltage Cut-Off @46.4
Mechanical		
Dimensions		Length 24.0"
		Width 13.0"
		Height 11.1"
Weight		Approx. 160lbs (72.6kg)
Storage		
Storage Temperature	< 1 Month	-4~95°F (-20~35°C), 45~75%RH
& Humidity Range	< 3 Months	14~86°F (-10~30°C), 45~75%RH
	Recommended storage	59~95°F
Long Term Storage	If the battery needs to be stored for > 3 months the voltage should be 13.2V (50%SOC), and stored at the recommended	
		wn above. Additionally, the battery & discharge cycle every six months.
Self-discharge rate	Residual capacity	≤3% per month; ≤15% per year
	Reversible capacity	≤1.5%per month; ≤8% per year

EXTERNAL BMS

VERSION

system.





WARNING

1. LITHIUM BATTERIES ARE NOT DESIGNED FOR CHARGING IN SUB-FREEZING TEMPERATURES. CONTACT LITHIONICS BATTERY® FOR DETAILS ON OUR COLD WEATHER PACKAGE. 2. INSTALLATION: IT IS RECOMMENDED THAT MODULES BE INSTALLED BLACK LID UP.

NOTE: CONTACT LITHIONICS BATTERY® FOR A USER INSTALLATION GUIDE & STORAGE PROCEDURES. FOLLOW THE GUIDE TO ENSURE FITNESS OF USE & WARRANTY. 51V GT SERIES

WWW.LITHIONICSBATTERY.COM

REV.C